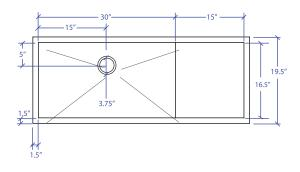
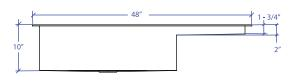
ATELIER MPS-653SB





*Custom ADA compliant sinks are available

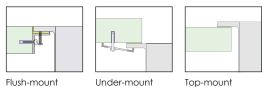




PROJECT INFORMATION				
Project				
Date	/	/	QTY	
Specifier				
Contact				
Note				

- FEATURES 16-gauge type 304 stainless steel ¬RI-MOUNF[™] installation system
- TECHNICAL INFORMATION External dimension: 48"Lx19.5"Wx10"D Basin dimensions: 30"Lx16.5"Wx10"D Prepboard: 15" Frame width: 1-1/2" Frame thickness: 1/4"
- FINISHES Satin Brushed stainless steel
- INSTALLATION OPTIONS Flush-mount Top-mount Under-mount
- MINIMUM CABINET SIZE (I.D.) Flush-mount 50" Top-mount 47" 51" Under-mount
- INDUSTRY'S ONLY STAINLESS STEEL SINK DESIGNED SPECIFICALLY TO BE **FLUSH-MOUNTED**
- U.S. PATENT NO. 9,988,799
- CANADIAN PATENT NO. 2579506

• TRI-MOUNT INSTALLATION



Top-mount

ACCESSORIES





MBG-6512SB Basin Grid



MCB-651BB Cutting Board

MTK-114AL Mounting Kit



MKD-101SB



PREPBOARD TRI-MOUNT

Copyright 2020 Mila International, Inc. www.mila-international.com