

On Sale

BC 08-01

CUBE COLLECTION

Design Wetstyle Design Lab





WETSTYLE.COM 1-888-536-9001 | Montréal, Canada Page 1



FEATURES

Handcrafted in Montreal, Canada Integrated overflow Soft toe touch drain

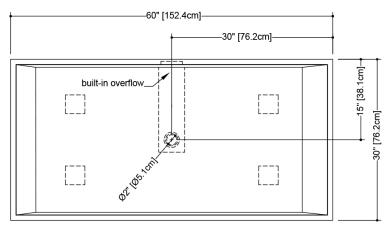
Plug & Bathe drain connection for quick install

Wood bridge in Wenge shade included

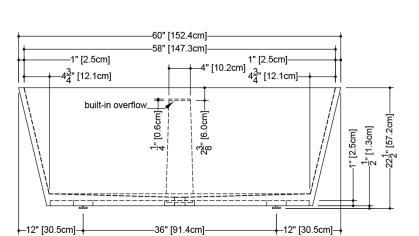
TECHNICAL DETAILS

Width: 30"Length: 60"Height: 22.5"

• Weight: 199 lbs / 90 kg



plan view



BC 08-1

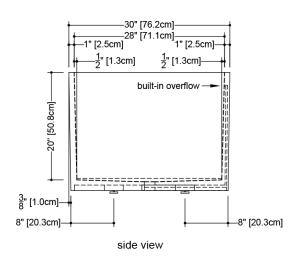
front view

WETSTYLE Plug & Bathe ™ overflow and drain connection system includes:

Soft-touch pop-up drain, for built-in overflow. Fits both 1-1/2" ABS drain waste and 1-1/2" tubular brass

1-1/2" ABS Direct vertical drain waste fitting (copper/brass option also available)

1-1/2" ABS 90° Elbow drain waste fitting (copper/brass option also available)



WETSTYLE cannot be held responsible for any technical errors and reserves the right to make revisions without notice. Approximate measurement. The manufacturer accepts ¼" (6.35mm) variance.

WETSTYLE.COM 1-888-536-9001 | Montréal, Canada Page 2



AVAILABLE CONFIGURATIONS



OPTIONS

Model

• BC0801 - Freestanding

Drain Overflow Trim Finish

- Brushed Nickel Drain No Trim Overflow (#BNNT)
- Brushed Nickel Drain and Overflow (#BN)
- Matte Black Drain No Trim Overflow (#MBNT)
- Matte Black Drain and Overflow (#MB)
- Polished Chrome Drain No Trim Overflow (#PCNT)
- Polished Chrome Drain and Overflow (#PC)
- Satin Brass Drain No Trim Overflow (#SBNT)
- Satin Brass Drain and Overflow (#SB)

WETMAR BiO Finish

- White Matte (#MA)
- White True High Gloss (#GA)

Plumbing Connection

- Copper/Brass Connection local code dependant (#COP)
- Standard ABS Connection

CODES/STANDARDS APPLICABLES

IAPMO-ANSI Z124.1 IAPMO-ANSI Z124.3 CSA B 45.0 CSA B 45.4 Mass Board Approved

FAUCET AREA RECOMMENDED

Wall-mounted or floor-mounted

WETSTYLE.COM 1-888-536-9001 | Montréal, Canada Page 3